

International Journal of Plant & Soil Science

Volume 36, Issue 4, Page 312-322, 2024; Article no.IJPSS.114068 ISSN: 2320-7035

Production and Analysis of Physical, Chemical and Physico-chemical Properties of Biochar from Various Feed Stock Sources

C. Kanagasuppurathinam ^{a*}, K. Coumaravel ^a, U. Bagavathiammal ^{a,b}, P. Saravanane ^{a,b} and S. Selvaraj ^a

 ^a Department of Soil Science and Agricultural Chemistry, Pandit Jawaharlal Nehru College of Agriculture and Research Institute (PAJANCOA&RI), Pondicherry University, Karaikal-609603 (Pondicherry), India.
^b Department of Agronomy, Pandit Jawaharlal Nehru College of Agriculture and Research Institute

(PAJANCOA&RI), Pondicherry University, Karaikal-603609 (Pondicherry), India.

Authors' contributions

This work was carried out in collaboration among all authors. All authors read and approved the final manuscript.

Article Information

DOI: 10.9734/IJPSS/2024/v36i44484

Open Peer Review History:

This journal follows the Advanced Open Peer Review policy. Identity of the Reviewers, Editor(s) and additional Reviewers, peer review comments, different versions of the manuscript, comments of the editors, etc are available here: https://www.sdiarticle5.com/review-history/114068

Original Research Article

Received: 28/12/2023 Accepted: 02/03/2024 Published: 08/03/2024

ABSTRACT

Biochar was derived from a range of biomass materials and its physical and physicochemical characteristics were assessed. Due to the pyrolysis of various biomass products, such as grass, cotton stalks, coconut husk, coconut shell, paddy straw, rice husk, Eichhornia, sugarcane bagasse, and neem wood in the pyrolysis unit. The biochars' characteristics were extremely diverse. Prosopis is superior to other biochars in terms of pore space, pH, EC, CEC, organic C, total N, Mg, available nutrients, and carbon fractions, as evidenced by the large amount of biochar that was recovered from it.

^{*}Corresponding author: E-mail: kanagutnau123@gmail.com;

Int. J. Plant Soil Sci., vol. 36, no. 4, pp. 312-322, 2024

Prosopis wood biochar, which can function as a soil enhancer and improve the physical properties of the soil, is superior than cotton stalk biochar and drymatter biomass biochars. It can also increase nutrient availability and retention. Given its higher recovery and diffusion, Prosopis' resource can be used. As a result of the substantial differences between the various biomass, characterizing biochar made from each one is necessary before mass producing it for agricultural application.

Keywords: Biochar; coconut; paddy; eichhornia and wood; crop productivity; low grade carbon; soil nutrient; toxic nutrients; plant nutrient.

1. INTRODUCTION

Different biomass products are burned in a pyrolysis process to produce biochar, a stable form of carbon. Due to its capacity to enhance soil nutrient content, boost crop productivity, and store carbon within the soil, it is generating more and more interest. Since the biomass contains low grade carbon, it is easily degraded. But pyrolysis creates pyrogenic carbon in biochar. Consequently, they persist in the soil for a prolonged period. Biochar is meticulously pulverized charcoal. that has a very large surface area to promote bacteria and improve plant nutrient availability [1]. Low charcoal inputs at 0.5 t ha-1 had discernible impacts on a variety of crop types, while higher rates of charcoal application led to inhibition [2]. The addition of biochar to soil has the ability to change the microbial populations and functional groups in the soil [3]. The use of biochar can reduce the amount of toxic nutrients and pesticides that enter Groundwater, along with the flow of soil erosion into surface waters, as indicated by Lehmann in [4]. The prospective usage of biochar and its effects on natural ecosystems could be facilitated by characterising its many sources. Possibility of using wastes and hazardous weeds as feedstock to make biochar. In order to characterise biochar made from various biomass, the study was carried out.

2. MATERIALS AND METHODS

Ten different types of biomass were pyrolyzed to make samples of biochar, including wooden biomass such as Prosopis wood, neem wood, coconut shell, and husk, stalk biomass such as cotton stalk, and dry matter biomass such as paddy straw, sugarcane bagasse, rice husk, grass weeds, and Eichhornia. The campus of PAJANCOA & RI in the Karaikal region of Pondicherry is where all of the biomass was gathered. Dryed and divided into 5 cm pieces, the wood biomass. Eichhornia plants underwent a process where they were rinsed with water, cut into small fragments, and subsequently dried. A

metal drum measuring 57 cm in diameter and 87 cm in height was employed in the construction of a kiln designed specifically for the production of biochar. A top inlet was supplied to load the input, and a bottom outlet was provided to collect the pyrolyzed end product. Ten rectangular apertures at the bottom of the kiln were used to control air entry. To exhaust the smoke, a vent of 115 cm in height was added at the top. The various biomasses' initial weights were noted and loaded through the inlet. Closing the entrance will slow down air entry and lessen the likelihood that various biomass will burn to ash once the intensity of the smoke has decreased as demonstrated by its thickness. When the flame turned blue, mud was used to seal all of the kiln's openings in order to keep the smoke completely contained within the drum, as the process came to an end, all of the biomass had been transformed into char. The biochar substance was then removed, allowed to cool, and sifted using a 2mm sieve for comprehensive physical. physico-chemical. and chemical examinations.

The biochar obtained from the chosen biomass was subjected to a comprehensive analysis of its physical characteristics, including moisture content. The Gravimetric method, as detailed by Jackson in [5], was used to ascertain the moisture content. To estimate the ash content, the Proximate analysis method was employed, also following Jackson's [5] guidelines. The bulk density, particle density, and porosity of the biochar were calculated using the cylinder method, as described by Piper in [6].

Physico-chemical characteristics, such as soil pH and electrical conductivity (EC), were assessed using a 1:2.5 soil and water suspension and pH and EC meters, respectively, in accordance with Jackson's [5] instructions. The biochar's cation exchange capacity was determined using the modified ammonium acetate displacement method in conjunction with its cation exchange ability, following the guidelines by Sumner and Miller in 1996. Total carbon content was assessed using the loss on ignition method, and Organic carbon content was assessed using the chromic acid wet digestion method outlined by Walkley and Black in 1934.

The total nitrogen content was determined by utilizing the Macro Kjeldahl's technique with diacid digestion, following the procedure outlined by Piper in [6]. Jackson [5] used colorimetry to measure total P using the Vanadomolybdate vellow color method (triple acid digestion). By applying flame photometry in conjunction with triple acid digestion, total K was estimated [5]. Versenate titration was used to estimate the total amounts of Ca and Mg [5]. Total S was determined by BaCl2 was used to test the sample after di acid digestion [6]. Nutrients that are readily accessible, such as nitrogen, phosphorus, potassium, and carbon fractions (WSC, HWSC, and POXC), were assessed according to established protocols.

2.1 Statistical Analysis

Each biomass sample's data underwent individual examination, and the analytical results were analyzed statistically using the WASP software, following the methodology outlined by Gomez and Gomez in [7].

3. RESULTS AND DISCUSSION

3.1 Physical Properties

"The biochar yields from a variety of biomass sources ranged from 9.39 to 39.50 percent, and their production order was as follows: Prosopis wood > cotton stalk > neem wood > Eichhornia > coconut shell > coconut husk > paddy straw > sugarcane bagasse > rice husk > grass biochar.

This variability can be attributed to the higher concentrations of cellulose, hemicellulose, and lignin in Prosopis wood compared to other biomass sources (8,9]. Shenbagavalli and Mahimairaja [10] also noted that Prosopis wood had notably high cellulose (36%), substantial hemicellulose (31%), and moderate lignin (22%) content". [29] Different biochar sources exhibited ash contents ranging from 0.87 to 22.7 percent and moisture contents ranging from 1.60 to 14.60 percent. Paddy straw-based biochar had the highest ash content (22.70 %), while wood and stalk biochars had lower ash content compared to those derived from dry matter biomass. This is consistent with the findings of Singh et al. [11] and Wang et al. [12], who attributed higher ash concentrations in crop straw-derived biochars to the presence of various inorganic components. There were significant variations in bulk density, particle density, and pore space among different biomass types, with bulk density ranging from 0.15 to 0.62 Mg m⁻³, particle density from 0.40 to 0.96 Mg m^{-3} , and pore space from 18.41 to 85.54 percent. Dry matter biomass biochars exhibited higher bulk density compared to wood and stalk biomass biochars, whereas wood and stalk biomass biochars had higher particle density. Dry matter biomass biochars had a lower pore percentage compared to wood and stalk biomass biochars (Table 1).

3.2 Physico-chemical Properties

At a solid-to-water ratio of 1:2.5, pH values ranged between 7.20 and 10.31 [5]. Generally, the biochars had an alkaline pH, with biochar from wood and stalk biomass exhibiting higher pH levels compared to biochar from dry matter

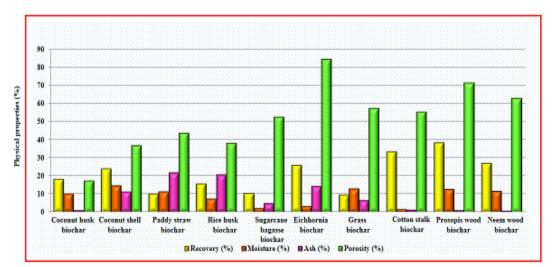


Fig. 1. Physical properties of biochar from different biomass (percent)

Biomass			Physical	Properties				Physico - Chemical Properties					
	Recovery (%)	Moisture (%)	Åsh (%)	B.D (Mg m ⁻³)	P.D (Mg m⁻³)	Porosity (%)	рН	EC (dS m ⁻¹)	CEC (cmol (p+) kg ⁻¹)	Total C (%)	Organic C (%)	C:N ratio	
Coconut husk	19.20	10.17	0.95	0.15	0.42	18.41	9.84	2.92	15.70	66.7	0.43	82.35	
Coconut shell	24.46	14.60	12.30	0.39	0.50	37.86	9.60	3.12	18.29	60.9	0.48	80.86	
Paddy straw	10.01	11.23	22.70	0.53	0.74	44.77	9.92	2.75	15.62	52.0	0.32	92.07	
Rice husk	15.95	7.35	21.71	0.36	0.46	39.12	9.26	1.72	12.27	33.1	0.39	129.40	
Sugarcane bagasse	10.48	2.08	5.95	0.26	0.52	53.72	8.51	2.32	15.20	32.4	0.22	113.14	
Eichhornia	25.91	3.16	15.35	0.38	0.48	85.54	8.59	2.07	13.80	46.0	0.54	74.77	
Grass	9.39	12.91	7.57	0.62	0.40	58.28	7.20	1.36	11.43	33.5	0.11	105.83	
Cotton stalk	33.32	1.60	2.13	0.34	0.80	56.34	9.14	3.18	18.78	27.7	0.59	75.16	
Prosopis wood	39.50	12.45	0.99	0.46	0.96	72.44	10.31	3.86	20.61	64.0	0.69	69.47	
Neem wood	28.12	11.60	0.87	0.43	0.65	63.77	10.02	3.22	19.86	60.0	0.62	71.23	
Maximum	39.50	14.60	22.7	0.62	0.96	85.54	10.31	3.86	20.61	66.7	0.69	129.40	
Minimum	9.39	1.60	0.87	0.15	0.40	18.41	7.20	1.36	11.43	27.7	0.11	69.47	
Mean	21.63	8.71	9.05	0.39	0.59	53.02	9.23	2.65	16.15	47.63	0.43	89.42	
S.D	10.39	4.83	8.52	0.13	0.18	19.08	0.93	0.77	3.15	14.99	0.18	20.29	

Table 1. Physical and Physico-chemical properties of biochar from different biomass

Table 2. Chemical properties of biochar from different biomass

Biomass	Total N	Total	Total K				Available	Available	Available	WSC	HWSC	POXC
	(%)	P (%)	(%)	Ca (%)	Mg (%)	S (%)	N (mg kg ⁻¹)	P (mg kg ⁻¹)	K (mg kg ⁻¹)	(mg kg ⁻¹)	(mg kg ⁻¹)	(mg kg ⁻¹)
Coconut husk	0.82	0.47	2.35	0.42	0.25	0.16	15.43	41.93	314.00	63.44	111.66	605.19
Coconut shell	0.76	0.37	2.51	1.50	0.27	0.37	8.47	43.61	338.00	75.73	103.59	658.34
Paddy straw	0.57	0.25	1.53	0.36	0.32	0.18	22.41	27.05	171.00	57.15	81.31	321.79
Rice husk	0.26	0.14	1.33	0.45	0.62	0.24	26.64	16.91	189.00	52.49	75.63	361.62
Sugarcane bagasse	0.29	0.12	1.35	0.91	0.21	0.28	11.29	37.86	212.00	36.24	43.59	300.29
Eichhornia	0.62	0.74	2.05	1.18	0.68	0.58	30.88	57.46	282.00	45.72	90.47	488.47
Grass	0.32	0.13	1.07	0.23	0.35	0.10	12.62	16.57	160.00	23.77	37.15	306.19
Cotton stalk	0.37	0.23	1.50	0.95	0.96	0.20	37.83	62.87	229.00	124.20	206.34	663.85
Prosopis wood	0.93	0.18	1.31	1.04	0.99	0.26	42.16	74.69	349.00	153.98	256.04	736.41
Neem wood	0.85	0.91	1.29	1.68	0.80	0.23	40.70	59.83	309.00	137.76	241.93	690.02
Maximum	0.93	0.91	2.51	1.68	0.99	0.58	42.16	74.69	349.00	153.98	256.04	736.41
Minimum	0.26	0.12	1.07	0.23	0.21	0.10	8.47	16.57	160.00	23.77	37.15	300.29
Mean	0.57	0.35	1.62	0.87	0.54	0.26	24.84	43.87	255.30	77.05	124.77	513.21
S.D	0.25	0.27	0.49	0.50	0.30	0.13	12.72	19.84	71.34	45.33	80.26	176.92

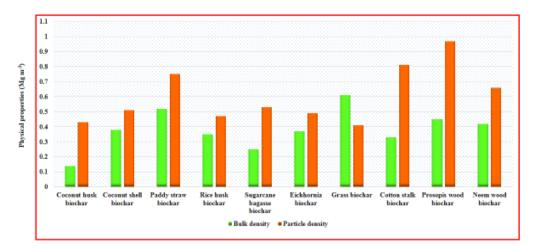


Fig. 1a. Physical properties of biochar from different biomass (Mg m⁻³)

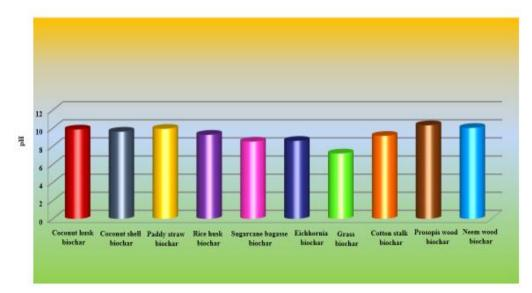


Fig. 2. pH of biochar from different biomass

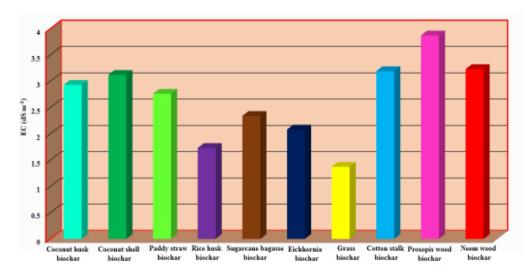
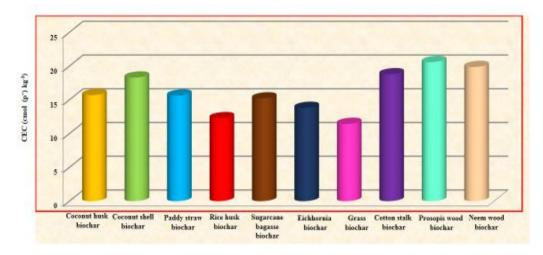


Fig. 2a. EC of biochar from different biomass (dS m⁻¹)



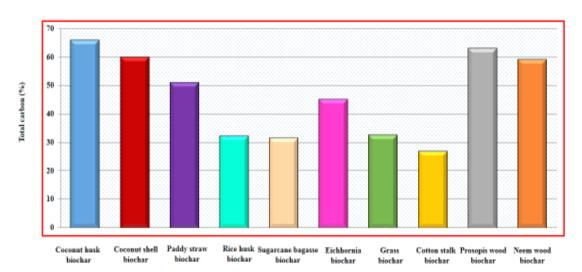


Fig. 2b. CEC of biochar from different biomass (cmol (p⁺) kg⁻¹)

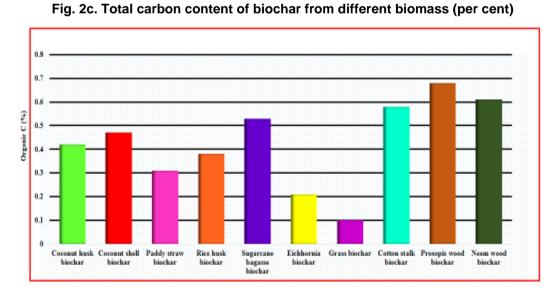


Fig. 2d. Organic carbon content of biochar from different biomass (per cent)

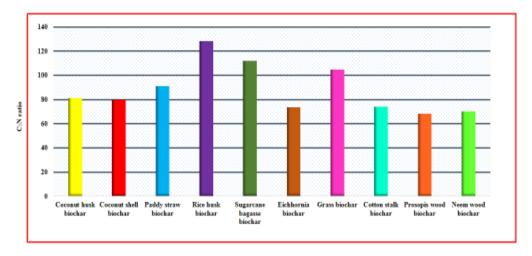


Fig. 2e. C: N ratio of biochar from different biomas

biomass (see Fig. 2). This alkalinity was a result of salt hydrolysis, particularly involving calcium (Ca), magnesium (Mg), and potassium (K). These variations were commonly observed in biochars produced from various biomass sources [11,13,14,15,16].

There was a notable fluctuation in electrical conductivity (EC), ranging from 1.37 to 3.87 dS m⁻¹ (Fig. 2a). Biochar derived from dry matter biomass sources (e.g., coconut husk, rice husk, sugarcane bagasse, Eichhornia, paddy straw, and grass) had higher levels of soluble salts compared to biochar produced from wood and stalk biomass. The elevated EC could be attributed to the high concentration of carbonate ions from alkali and alkaline earth metals, varying levels of silica, heavy metals, sesquioxides, phosphate, and low concentrations of organic and inorganic nitrogen [17,10,18].

The Cation Exchange Capacity (CEC) of biochar ranged from 11.43 cmol (p+) kg-1 to 20.61 cmol (p+) kg⁻¹, as shown in Fig. 2b. Biochar, primarily composed of amorphous graphene sheets with a polyaromatic structure, has the ability to bind a variety of organic chemicals, both polar and nonpolar molecules, as well as inorganic ions. This property arises from the multiple reactive surfaces formed during pyrolysis [19]. In comparison between biochars from dry matter biomass and those from wood and stalk biomass, the former exhibited a higher CEC.

The carbon content of biochar exhibited significant variation, ranging from 27.7 to 66.7 g kg⁻¹, as depicted in Fig. 2c. Biochars produced from dry matter biomass had lower carbon

content compared to those from wood and stalk biomass. This difference may be attributed to the presence of cellulose, hemicellulose, and lignin, which are three biological constituents. Additionally, charred biomass contains aliphatic and oxidized carbon structures that are more easily broken down, alongside the refractory aromatic ring structure [20]. The carbon content of a biochar particle can vary depending on its carbon properties [13].

The Carbon-to-Nitrogen (C/N) ratio displayed a wide range, spanning from 69.47:1 to 129.40 :1, as observed in Fig. 2e. For instance, grass biochar had a higher C/N ratio (128.0:1) in comparison to Prosopis wood biochar, which had a significantly lower ratio (69.47:1). Similar values have been reported by Novak et al. [21], Rondon et al. [4], and Cheng et al. [22]. The organic carbon content of biochar ranged from 0.11 to 0.69 percent, with biochars from wood and stalk biomass exhibiting higher levels of organic carbon compared to those from dry matter biomass, a trend commonly observed in biochars from various feedstocks [21.4] (Table 1).

3.3 Chemical Properties

Based on the chemical analysis, the biochars exhibited varying total nitrogen content, ranging from 0.26 to 0.93 percent, with the highest nitrogen levels found in Prosopis wood and neem wood biochars. Neem wood biochar and Eichhornia contained higher levels of total phosphorus. The entire potassium content ranged from 1.07 to 2.51 percent. Biochars from dry matter biomass had higher total potassium values compared to those from wood and stalk biomass. Additionally, significant amounts of secondarv nutrients such calcium. as magnesium, and sulfur were present, ranging from 1.68 to 0.23, 0.99 to 0.21, and 0.58 to 0.10 percent, respectively. The substantial variations in biochar's chemical composition can be attributed to differences in feedstock sources, both organic and inorganic constituents, and production methods, which align with similar observations made by Lima and Marshall [23], Chan and Xu [24], and Sellamuthu et al. [17].

Biochar contained readily available nutrients in the amounts of 42.16 mg kg⁻¹ of nitrogen, 74.69

mg kg⁻¹ of phosphorus, and 349 mg kg⁻¹ of potassium. Biochars from wood and stalk biomass had higher levels of available nutrients compared to those from dry matter available biomass. Among the nutrients, potassium content was comparatively higher than nitrogen and phosphorus content, as per Pandian et al. [15] (see Fig. 3, 3a). Biochars from wood and stalk biomass also had higher values of the carbon components: water-soluble water-soluble carbon. hot carbon. and permanganate-oxidizable carbon, compared to biochars from dry matter biomass (Fig. 3b) (see Table 2).

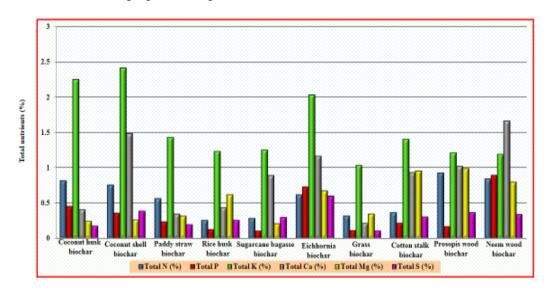


Fig. 3. Total nutrient content of biochar from different biomass (per cent)

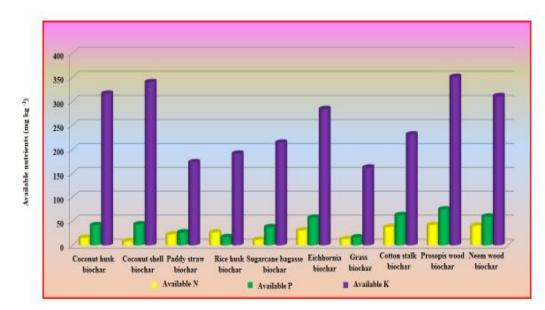


Fig. 3a. Available nutrient content of biochar from different biomass (mg kg⁻¹)

800 700 600 Carbon fractions (mg kg ⁻¹) 500 400 300 200 100 0 **Rice husk** Eichhornia Grass biochar Cotton stalk Prosopis wood Coconut husk Coconut shell Paddy straw Sugarcane Neem wood biochar biochar biochar biochar bagasse biochar biochar biochar biochar biochar WSC #HWSC #POXC

Kanagasuppurathinam et al.; Int. J. Plant Soil Sci., vol. 36, no. 4, pp. 312-322, 2024; Article no.IJPSS.114068

Fig. 3b. Carbon fractions of biochar from different biomass (mg kg⁻¹)

There are opportunities to improve the management of soil systems by utilizing the residues from charcoal production more effectively [25]. Biochar has been commonly used in tree nurseries and is recommended as an amendment [26]. The technology's ease of use is facilitated by the fact that the particle size of biochar appears to have minimal impact on its influence on soil fertility and crop yield [27,28,29].

4. CONCLUSIONS

Prosopis wood biochar, with its soil-conditioning properties and capacity to enhance nutrient provision and retention, outperforms cotton stalk biochar and biochars derived from dry matter biomass. The resource of Prosopis wood can be utilized because of the higher recovery and its dispersion. It is possible to conclude that depending on the sources of biomass used to make the biochar, the nature and characteristics of the substance will vary. In order to use biochar in agriculture, it is necessary to study the characteristics of each unique source before mass producing it.

ACKNOWLEDGEMENTS

The authors wish to express their profound gratitude to PAJANCOA & RI, campus Karaikal district, Pondicherry for their support during data collection. Our profound gratitude also goes to

Soil Science department staffs and my friends for their contributions towards this work.

COMPETING INTERESTS

Authors have declared that no competing interests exist.

REFERENCES

- 1. Winsley P. Biochar and bionenergy production for climate change. New Zealand Science Review. 2007;64(1):1-10.
- Glaser B, Lehmann J, Zech J. Ameliorating physical and chemicalproperties of highly weathered soils inthe tropics with charcoal –A review. Biol. Fert. Soil. 2002;35:219– 230.
- 3. Pietikeinen J, Kiikkil O, Fritze H. Charcoal as a habitat for microbesand its effects on the microbialcommunity of the underlying humus, Oikos. 2000;89:231–242.
- Rondon MA, Lehmann J, Ramirez J, Hurtado M. Biological nitrogen fixation by common beans (*Phaseolus vulgaris* L.) increases with biochar additions. Biol. Fertil. Soils. 2007;43:699-708.
- 5. Jackson ML. Soil chemical analysis. Prentice Hall of India Private Limited, New Delhi. 1973;496.
- 6. Piper CS. Soil and Plant Analysis. Hans Publishers, Bombay, India. 1966; 368.

- 7. Gomez KA, Gomez AA. Statistical agricultural procedures for research emphasis on rice. IRRI, Los with Manila. Philippines. Banos. 1976: 303.
- Tanaka S. Fundamental study on wood carbonization. Bulletin of Experimental Forest of Hokkaido University. 1963; 17.
- 9. Sohi S, Loez E, Capel E Krull, Bo R. Biochar's role in soil and climate change: a review of research needs. CSIRO Land and Water Science. 2009;64.
- Shenbagavalli S, Mahimairaja S. Production and characterization of biochar from different biological wastes. Int. J. Plant Anim. Environ. Sci. 2012;1: 197-201.
- 11. Sinah Β. Sinah BP. Annette LC. Characterisation and evaluation of biochars for their application as a soil amendment. Aus. J. Soil Res. 2010:48:516-525.
- Wang Y, Yuting H, Xu Z, Shenqiang W, X Guangxi. Comparisons of biochar properties from wood material and crop residues at different temperatures and residence time. Energ. Fuel. 2013;27(10):5890-5899.
- 13. Lehmann J. A handful of carbon. Nature. 2007;447:143-144.
- Angalaeeswari K, Kamaludeen SPB. Production and characterization of coconut shell and mesquite wood biochar. Int. J. Chem. Stud. 2017;5: 442-446.
- Pandian K, Subramaniayan P, Gnasekaran P, Chitraputhirapillai S. Effect of biochar amendment on soil physical, chemical and biological properties and groundnut yield in rainfed Alfisol of semiarid tropics. Archives of Agronomy and Soil Science. 2016;62(9): 1293-1310.
- Shalini R, Pugalendhi S, Subramanian P, Gopal N. Characteristic study on biochar production from biological substrates by slow pyrolysis for carbon sequestration. Int. J. Curr. Microbiol. App. Sci., 2017;6(4):314-323.
- Sellamuthu KM, Suryia S, Duraisami VP, Mahendran R, Venkatachalam P. Characterization of Biochar from Different Sources of Plant Communities. Int. J. Curr. Microbiol. App. Sci. 2018;7(03): 891-898.

- Rajakumar R. Aggrading lateritic soils (Ultisol)using biochar. Ph. D (Ag.) thesis, Kerala Agricultural university, Thrissur; 2019.
- Yang X, Liu J, Mc Grouther K, Huang H, Lu K, Guo X, He L, Lin X, Che L, Ye Z, Wang H. Effect of biochar on the extractability of heavy metals (Cd, Cu, Pb, and Zn) and enzyme activity in soil. Environ. Sci. Pollut. Res. 2016;23: 974-984.
- Schmidt MW, Noack AG. Black carbon in soils and sediments: Analysis, distribution, implications and current challenges. Global Biogeochem. Cyc. 2000;14: 77–94.
- 21. Novak JM, Busscher WJ, Laird DL, Ahmedna M, Watts DW, Niandou MA. Impact of biochar amendment on fertility of a southeastern coastal plain soil. Soil Sci. 2009;174:105-112.
- 22. Cheng C, Lehmann J,. Thies JE, Burton SD, Engelhard MH. Oxidation of black carbon by biotic and abiotic processes. Org. Geochem. 2006;37: 1477-1488.
- 23. Lima IM, Marshall WE. Granular activated carbons from broiler manure: physical, chemical and adsorptive properties. Biores. Techno. 2005;96:699-706.
- 24. Chan KY, ZH Xu. Biochar: Nutrient properties and their enhancement. In: Lehmann J, Joseph S, (eds). Biochar for Environmental Management: Science and Technology, Earthscan, London. 2009; 67-84.
- 25. Lehmann J, Gaunt J, Rondon M. Bio-char sequestration in terrestrialecosystems - A review. Mitig. Adapt. Strat. Gle. 2006;11:403–427.
- 26. Jaenicke H. Good tree nursing practices: Practical guidelines for research nurseries. International Centre for Research in Agroforestry, Nairobi; 1999.
- Lehmann J, Kern DC, Glaser B, Woods WI. Biochar and carbon sequestration. In: Amazonian Dark Earths: Origin, Properties, Management. Kluwer Academic Publishers, Netherlands. 2003; 523.
- 28. Kimetu JM, Lehmann J, Ngoze SO, Mugendi DN, Kinyangi JM, Riha S, Verchot L, Recha JW, Pell AN. Reversibility of soilproductivity decline

with	organic	matter	of	differing	29.	Ammal B. Production and characterization				
quality	alo	ng a	de	egradation		of biochar from different sources of	of			
gradient. Ecosystems.			2	008;11(5):		biomass. International Journal of	of			
726-73	39.					Environmental Science. 2022 Dec 29;7.				

© Copyright (2024): Author(s). The licensee is the journal publisher. This is an Open Access article distributed under the terms of the Creative Commons Attribution License (http://creativecommons.org/licenses/by/4.0), which permits unrestricted use, distribution, and reproduction in any medium, provided the original work is properly cited.

Peer-review history: The peer review history for this paper can be accessed here: https://www.sdiarticle5.com/review-history/114068